# **ZANEEN**®

## **SPILLO 1 ROD RECESSED**

base number

Color Finish
Temperature Options

1.To build a product code in our configurator select the specify button on the base model # product page

2. To build a manual product code on this datasheet choose from the options listed below in blue font and add the suffix to the base model #

#### GENERAL

| ~-··-·                  |  |
|-------------------------|--|
| Series: Spillo          |  |
| Subseries: Spillo 1 Rod |  |
| Brand: Icone            |  |
| Division: Design        |  |
| Mounting Type: Recessed |  |
| Mounting Location: Wall |  |
| Subcategory: Ambient    |  |

| PHYSICAL                              |  |
|---------------------------------------|--|
| Shape: Rectangle                      |  |
| Width (mm): 50                        |  |
| Width (in): 1 15/16                   |  |
| Height (mm): 500                      |  |
| Height (in): 19 11/16                 |  |
| Light Distribution: Adjustable        |  |
| Fixture Finish: WHI / BLK / CHR / BGD |  |
| Fixture Material: Brass               |  |
|                                       |  |

#### **ELECTRICAL**

| Lamp Type: LED  |
|---|
| Total Output Wattage (W): 6.6   |
| Dimming: 0-10V Dimming  |
| Driver Included: No   |
| Driver Location: Remote   |
| Driver Type: Constant Voltage - 120Vac                                |
| Driver Class: Class 2   |
| Input Voltage (V): 120  |
| Output Voltage (V): 12  |
| Upon Request: (Not included, see components) 0-10Vdc dimming / 277Vac |

#### LED

| Color Temperature (°K): 2700 / 3000 |  |
|-------------------------------------|--|
| Nominal Lumen (lm): 550             |  |
| CRI: >90 CRI                        |  |
| Lamp Life (hrs): 50000              |  |


### OPTICAL

Adjustability: Tilt 120°

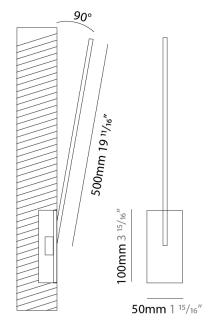
## RATINGS AND CERTIFICATIONS

Certified By: Certified for North American Standards

IP rating: IP20







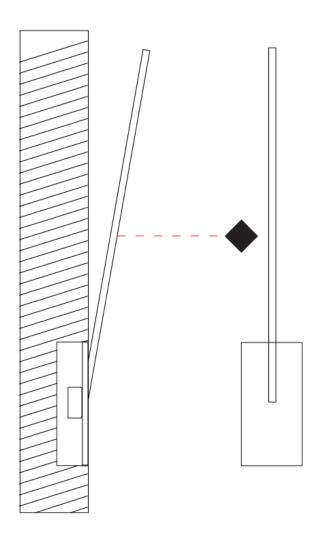




# **SPILLO 1 ROD RECESSED**

D46015-

| PROJECT  |   |
|----------|---|
| YPE      | _ |
| PECIFIER | _ |
| QUANTITY | _ |
| DATE     | _ |





# **ZANEEN**®

## **SPILLO 1 ROD RECESSED**

| $\mathbf{r}$ | 46 | ហ   | 17   |
|--------------|----|-----|------|
|              | 46 | MI. | / <- |

base number

| Color       | Finish  |
|-------------|---------|
| Temperature | Options |

1.To build a product code in our configurator select the specify button on the base model # product page

2. To build a manual product code on this datasheet choose from the options listed below in blue font and add the suffix to the base model #

#### GENERAL

| Series: Spillo          |  |
|-------------------------|--|
| Subseries: Spillo 1 Rod |  |
| Brand: Icone            |  |
| Division: Design        |  |
| Mounting Type: Recessed |  |
| Mounting Location: Wall |  |
| Subcategory: Ambient    |  |

| ous category ransient                         |  |
|---|--|
| PHYSICAL                                      |  |
| Shape: Rectangle                              |  |
| Width (mm): 50                                |  |
| Width (in): 1 15/16                           |  |
| Height (mm): 500                              |  |
| Height (in): 19 <sup>11</sup> / <sub>16</sub> |  |
| Light Distribution: Adjustable                |  |
| Fixture Finish: WHI / BLK / CHR / BGD         |  |
| Fixture Material: Brass                       |  |
|   |  |

#### ELECTRICAL

| ELECTRICAL  |
|---|
| Lamp Type: LED  |
| Total Output Wattage (W): 6.6   |
| Dimming: 0-10V Dimming  |
| Driver Included: No   |
| Driver Location: Remote   |
| Driver Type: Constant Voltage - 120Vac                                |
| Driver Class: Class 2   |
| Input Voltage (V): 120  |
| Output Voltage (V): 12  |
| Upon Request: (Not included, see components) 0-10Vdc dimming / 277Vac |

#### LED

| Color Temperature (°K): 2700 / 3000 |  |
|-------------------------------------|--|
| Nominal Lumen (lm): 550             |  |
| CRI: >90 CRI                        |  |
| Lamp Life (hrs): 50000              |  |


#### OPTICAL

Adjustability: Tilt 120°

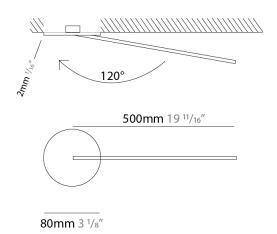
## RATINGS AND CERTIFICATIONS

Certified By: Certified for North American Standards

IP rating: IP20







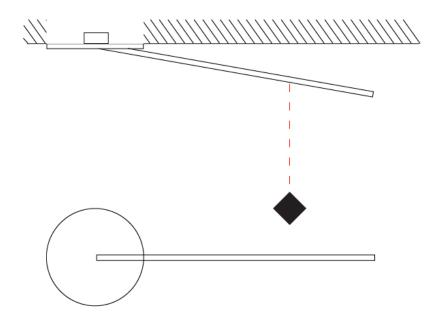




# **SPILLO 1 ROD RECESSED**

D46023-

| PROJECT   |  |
|-----------|--|
| ТҮРЕ      |  |
| SPECIFIER |  |
| QUANTITY  |  |
| DATE      |  |







# **SPILLO**

|   | PROJECT   |
|---|-----------|
|   | ТҮРЕ      |
|   | SPECIFIER |
|   | QUANTITY  |
| - | DATE      |

#### **Fixture Finish**

White - WHI







**Digital:** Not all screens are calibrated the same, and therefore, colors will appear differently between screens. **Physical:** When texture is involved, there will be variations in color, character and tone within a product series and between product families.





# **SPILLO**

| PROJECT   |  |  |
|-----------|--|--|
| TYPE      |  |  |
| SPECIFIER |  |  |
| QUANTITY  |  |  |
| DATE      |  |  |

# **LEGEND**

| <u></u>               | floor-mounted  | ¥       | pivotable  | *          | special LED (upon request) RGB, RGBW, tunable,<br>gold+, meat+, art+, fashion+                 |
|-----------------------|--|---------|--|------------|--|
| 7                     | wall and ceiling: recessed and surface mounted               | C       | rotating   | 0          | warm dim / natural dimming LED   |
| $\overline{\uparrow}$ | ceiling-mounted and wall-mounted                             | Œ       | illuminate tilted  | 0          | rechargeable battery powered   |
| $\rightarrow$         | wall-mounted   | I       | color of suspension cable                                    | THESE      | fixture with natural vivid LED (upon request)  |
| Y                     | omni-directional light distribution                          | ↓       | length of suspension cable                                   | CRI        | color rendering index  |
| À                     | direct light distribution                                    |         | reflector degree selection                                   | (K)        | color temperature  |
| X                     | direct/indirect light distribution                           | s s     | super spot   | LM         | lumen (luminous flux)  |
| Y                     | indirect light distribution                                  | *       | lens   | ₩          | efficacy (lumens per watt)   |
|                       | asymmetric light distribution                                | 8       | lens pack  | UGR        | Unified Glare Rating (UGR) range from 5-40   |
| Ā                     | aura light distribution                                      | 0       | shine ring   | *          | marine grade (AISI 316 stainless steel)  |
| R                     | round wall or ceiling cut-out                                | 0       | integrated shine ring with diffuser                          | 30         | walk on  |
| Z)                    | square wall or ceiling cut-out                               |         | free individual colors 01-29                                 | <b>9</b>   | drive on   |
| <b>€</b> €            | the supplied jig specifies the cutout dimensions             | Ċ       | individual colors: 00 (free of charge), 01-25 (extra charge) | DSC        | Dark Sky Compliance  |
| <b>d</b> •+           | minimum distance (meters) lamp - object                      | •       | luminaire part to be colored (F1)                            | Ġ          | Americans with Disabilities Act (less than 4" off the wall located between 27"-84" from floor) |
| $\hat{\pm}$           | recessed depth   |         | luminaire part to be colored (F2)                            |            | lamp protected against explosion   |
| <b></b>               | ceiling thickness in mm                                      |         | luminaire part to be colored (F3)                            |            | blown glass using traditional methods by master glass blower                                   |
| 1                     | ceiling thickness selection                                  |         | luminaire part to be colored (F4)                            |            | acoustic material  |
|                       | dimmable DP (phase), DV (0-10V), DD (dali), DS (step-dim)    |         | luminaire part to be colored (F5)                            |            | protection class I, protection insulation  |
| -C                    | included or excluded LED driver/transformer/<br>control gear | •       | color of 3-circuit adaptor                                   |            | protection class II, protection insulation   |
| $\mathcal{S}$         | separately switchable  | $\odot$ | indirect diffuser  | . <b>.</b> | ETL Certified to UL and CSA Standards  |
| <b>•</b> <i>yy</i>    | sensor   | 0       | direct diffuser  | c (Մ) us   | UL Certified to UL and CSA Standards   |
|                       | remote control   | 1       | ball-proof (upon request)                                    | <b>(B)</b> | CSA Certified to UL and CSA Standards  |
| J                     | available upon request                                       | 0       | accessory  | <b>Z</b>   | Certified for North American Standards   |

## **IP RATING**

| IP20 | protected against ingress of solid bodies greater than 12.5mm (finger)  |
|------|---|
| IP33 | protected against ingress of solid bodies greater than 2.5mm<br>protected against sprays of water up to 60 degrees from the vertical (rain)   |
| IP40 | protected against ingress of solid bodies greater than 1mm (wire) no protection against the ingress of moisture                               |
| IP43 | protected against ingress of solid bodies greater than 1mm (wire) protected against sprays of water up to 60 degrees from the vertical (rain) |
| IP44 | protected against ingress of solid bodies greater than 1mm (wire) protected against water splashed from all directions                        |
| IP54 | protected against limited ingress of dust (wet rooms/covered outdoor areas) protected against water splashed from all directions              |
| IP65 | protected against ingress of dust protected against jets of water   |
| IP66 | protected against ingress of dust<br>protected against powerful jets of water or heavy seas   |
| IP67 | protected against ingress of dust<br>protected against immersion of water between 15cm - 1m for 30 minutes                                    |
| IP68 | protected against ingress of dust protected against immersion of water under pressure for long periods  |

## **IK RATING**

above the surface)

| 100000 | 2010 (PACA - 2017 - 201 |
|--------|--|
| IK02   | protected against 0.2 joules impact (equivalent to 0.25kg mass dropped from 80mm above the surface)  |
| ІКОЗ   | protected against 0.35 joules impact (equivalent to 0.25kg mass dropped from 140mm above the surface)  |
| IK04   | protected against 0.5 joules impact (equivalent to 0.25kg mass dropped from 200mm above the surface)   |
| IK05   | protected against 0.7 joules impact (equivalent to 0.25kg mass dropped from 280mm above the surface)   |
| IK06   | protected against 1 joules impact (equivalent to 0.25kg mass dropped from 400mm above the surface)   |
| IK07   | protected against 2 joules impact (equivalent to 0.5kg mass dropped from 400mm above the surface)  |
| IK08   | protected against 5 joules impact (equivalent to 1.7kg mass dropped from 300mm above the surface)  |
| IK09   | protected against 10 joules impact (equivalent to 5.0kg mass dropped from 200mm above the surface)   |

protected against 20 joules impact (equivalent to 5.0kg mass dropped from 400mm above the surface)

protected against 0.14 joules impact (equivalent to 0.25kg mass dropped from 56mm